## TREATMENT

Treatment aims to reduce swelling and eliminate catching. Initial treatment is usually conservative, involving rest, splinting the extended finger, and taking aspirin or ibuprofen to reduce swelling and ease pain.

If symptoms persist, your physician may administer a steroid injection in the tendon sheath. Although there may be some short-term discomfort from the injection, it can relieve the pain and locking for several months.

People with diabetes and rheumatoid arthritis will probably require surgery to release the tendon. The surgery is done on an outpatient basis and can restore active motion immediately. However hand therapy may be needed to regain better use of the finger(s).



Orthopedics and Sports Medicine

PENN HIGHLANDS ORTHOPEDICS AND SPORTS MEDICINE A Service of Penn Highlands Clearfield 815 Doctors Drive Clearfield, PA 16830 T 814-375-6200 F 814-375-6452


PENN HIGHLANDS ORTHOPEDICS AND SPORTS MEDICINE A Service of Penn Highlands DuBois

145 Hospital Avenue, Suite 311 DuBois, PA 15801 T 814-375-6200 F 814-375-6452

www.phhealthcare.org

## **TRIGGER FINGER**

Penn Highlands Orthopedics and Sports Medicine



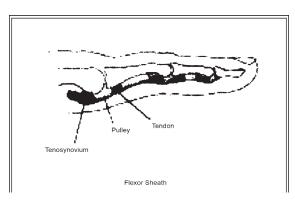


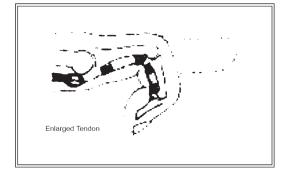
Trigger finger sounds like a malady that might affect gunslingers or hunters. In fact, this common condition results in a finger bent as if to pull a trigger. People over 40 years of age with a history of diabetes or rheumatoid arthritis are especially at risk to develop this condition.

## HOW IT DEVELOPS

Although the exact cause of trigger finger is unknown, the progression of the condition is well documented. Trigger finger involves the tendons and pulleys in the hand that bend the finger. The tendons that connect the muscles of the forearm with the bones of the fingers. Each tendon is covered by a slick lining or sheath. When you bend your fingers, the tendons glide back and forth, guided by a restraining pulley or yoke.

When the tendon sheath becomes inflamed, it swells and may develop a knot or thickening in the tendon.The know passes through the pulley as the finger bends, but gets stuck as the finger straightens. This causes further irritation and results in a vicious circle of irritation, swelling, catching and more irritation until finally the finger locks in a bent position.





## DIAGNOSIS

No X-rays are needed to diagnose trigger finger. Your doctor will examine your hand and fingers, and use the findings to make the diagnosis. The finger may be swollen and there may be a bump, or nodule, over the joint in the palm of the hand. The finger may be stiff and painful. Although it may seem that the problem is in the knuckles, it is actually at the joint nearest the palm of the hand.

